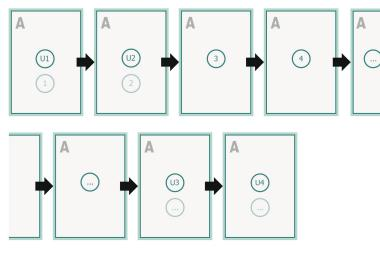


Sequence of pages Create pages consecutively as individual pages.



finished product



Please observe our artwork information!

Explanation of symbols



Reading direction

— Trimmed size

— Data format

Please note:

Allow for trim allowance and safety margin according to instructions. Arrange background graphics, images or graphics up to the edge of the data format. Tolerances may occur during production due to cutting, punching and folding processes.

Printing data: Instructions and templates can be found under the menu item *Printing data* at <u>www.onlineprinters.ie</u>

bleed: 2 mm

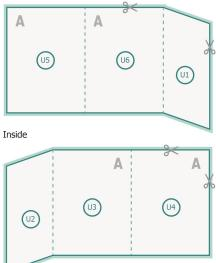
Safety margin: 5 mm

Maintaining space between the text/information and the edge of the trimmed format prevents undesirable cuts.

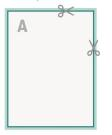


cover

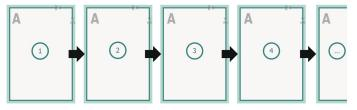
The illustration shows an example. Outside



inner part



Sequence of pages Create pages consecutively as individual pages.



Please observe our artwork information!

Explanation of symbols



Reading direction

— Trimmed size

— Data format

Please note:

Allow for trim allowance and safety margin according to instructions. Arrange background graphics, images or graphics up to the edge of the data format. Tolerances may occur during production due to cutting, punching and folding processes.

Printing data: Instructions and templates can be found under the menu item *Printing data* at <u>www.onlineprinters.ie</u>

bleed: 2 mm

Safety margin: 5 mm

Maintaining space between the text/information and the edge of the trimmed format prevents undesirable cuts.